

Quantum® Rehab

401 York Ave., Duryea, PA 18642

Phone: 866-800-2002 | Fax: 866-707-3422 | Email: quantumorders@pridemobility.com

Q6 Edge® 2.0 Order Form with Pediatric TRU-Balance® 3 Positioning - ODJFS Only

Account Number:Provider Name:	Date:	LEVEL.	
Contact:	• • QUANTUM®		
Phone: BALANCE	Fax:		ALANCE
Email:	power chairs		ATTOMING ATATEVIA
PO Number:			
Marked for:			
Ship to Address:			
City:	State: Zip:		

INTRODUCTION

This form is interactive when viewed as a PDF in most software. Complete the form by placing checks in the desired boxes and provide information in the interactive fields. Buttons shown at the bottom of the form may be utilized to print or submit the order form through a desktop email application. To email via a web-based application, please 'Save As' and attach the PDF to your email.

This order form contains a large variety of options to fulfill various patient needs. Descriptions and section notes, such as optional or required, are included to help you complete your order. Selections with HCPCS codes may have a part number noted with the selection. Other part numbers can be found on the quote acknowledgment after this order form is submitted. Please contact Quantum® Sales at 866-800-2002 if assistance is needed. Send the completed order form by fax (866-707-3422) or email (quantumorders@pridemobility.com). Incomplete forms may delay the quote or order. Customer service will contact you if the order is incomplete or if there are compatibility issues.

If special order requests are needed, be sure that the Patient Information section is completed or include a completed physical assessment form with this order form.

HCPCS codes provided should not be considered as legal advice and do not guarantee reimbursement. DME providers are responsible for determining appropriate billing codes when submitting for insurance reimbursement. All prices are MSRP. Prices, specifications, part numbers, and availability are subject to change without notice. Prices and part numbers as shown are only available when configured as a complete power chair. Please contact technical service for accurate parts ordering.

Thank you for choosing Quantum®!

PATIEN	T INFORMATION		
Weight:	Height:	A. Shoulder Width: B. Chest Width: C. Hip Width:	 _ G. Thigh Depth: _ H. Lower Leg Length: _ I. Elbow Height:
73	1		

BASE MODEL

Required. Select a power base. 300 lb. weight capacity with standard 6mph programmable motors and 8 amp off board charger. Dimensions of base without legrests: 24"Wx35.5"L

Solid seat pan standard with no power option.

Quantum® Q6 Edge® 2.0 3SP-SS.....\$7,595

Part: Q6 EDGE 2.0 3SP-SS MFG Sugg HCPCS: K0856/K0011

Single power option.

BASE COLOR

Required. Select one shroud color. Colors shown here may differ from actual product depending on monitor/printer calibration used.



























DRIVE MOTORS

Required

6 mph Drive MotorsStandard

Accu-Trac Motor Technology\$1,295

HCPCS: K0108

Requires Q-Logic 2 electronics. Delivers enhanced traction and tracking, especially with switched drive controls.

BASE MOUNTED FOOT PLATFORM

Required. May interfere with seat mounted legrests. Not available with center mount foot platforms.

Base Mounted Foot Platform Standard

Omit base mounted foot platform No Charge

Bell Shaped, Base Mounted Foot Platform \$235

DRIVE WHEELS

Required. Select a type of drive wheels. Knobby tires increase overall base width by 1.5".

Rim Color

Rim colors other than the standard are available through a special order and extended lead time.

Non-matching Rims.....\$85

Select color below

Red Corvette Back in Black Pretty in Pink Lime Light Midnight Blue Yellow Blaze

Electric Blue White Satin Deep Purple Grey Street Orange Crush

CASTER WHEEL SIZE

Required

6" Caster Wheels Standard 8" Caster Wheels \$150
Allows smoother transitions over thresholds and obstacles.

BASE LIGHTING PACKAGES

Optional. Select one type of optional lighting packages below. Lighting is not available with Single Actuator Control through Toggle Box.

Fender lights that operate only by pressing included single switch button.

Fender lights that power on when the controller is activated and can be operated by the included single switch button.



ELECTRONICS

Required. Select a type of drive control from the following sections. The No Joystick option is used to omit the joystick and utilize another control, such as a specialty control at the end of this form or found on the Q-Logic Controls Order Form.

Non-Expandable Controls

Select a joystick below or omit selection if another controller type is desired. Non-expandable does not allow supplementary drive controllers.

NE 4-Key Joystick Standard

Available with Tilt Only through Toggle.

NE+ 6-Key Joystick (1 Actuator)...... No Charge Control of one actuator through Joystick on single power base model (3SP-SS) only.

No Joystick, Setup for NE+ Joystick... No Charge



Expandable Controls

Select expandable controls or omit selection if another controller type is desired. Expandable controls allow multiple or specialized controllers. This sections allows a selection of common configurations.

Q-Logic 2 Required Components

Q-Logic 2 expandable controls require the controller module and expandable harness below. If a Q-Logic joystick or specialty control is selected later in this form, Customer Service will quote the order with these items.

Q-Logic 2 EX Controller Module	. \$695
HCPCS:	E2377

Q-Logic 2 Expandable Controller............ \$425 Harness

Part: DWR1111H065 HCPCS: E2313



Q-Logic 2 Joystick

No Joystick, Setup for Q-Logic

Up to 3 drive profiles and 1 seating profile when used alone. Use in conjunction with Enhanced Display for up to 5 profiles and auxiliary functions such as Bluetooth Mouse and IR. Includes charger port mounting bracket and multiplier box harness.



Q-Logic 2 Joystick Shroud

Required with Q-Logic 2 EX Joystick selection above. Reference colors shown on page 2.

Black, Soft Touch Standard Match Joystick Shroud to Base Color \$50

Non-matching Joystick Shroud\$50

Select color below

Red Corvette White Satin Lime Light Midnight Blue
Electric Blue Pretty in Pink Grey Street Orange Crush
Back in Black Deep Purple Silver Bullet Yellow Blaze



JOYSTICK HANDLES

Optional. The NE Plus and Q-Logic 2 EX Joysticks are standard with a carrot handle (See A in image). The optional handle will be mounted to the joystick and the standard handle will be shipped with the unit.

Mushroom Handle (B) Part: ACCASMB1860	\$71 HCPCS: E2323
Chin Cup (C) Part: ACCASMB1861	\$71 HCPCS: E2323 (E2324 when chin control)
T-Bar (D)	\$107
Part: ACCASMB1858	HCPCS: E2323
Medium Ball Handle (E)	\$50
Part: ACCASMB1859	HCPCS: E2323

ŧι	ınıt.	
	Soft Ball Handle (F) Part: ACCASMB1856	\$ 50 HCPCS: E2323
	Extended I-Handle (G)	
	Bodypoint 3" Goal Post Handle Part: PLSKNCP1057	\$ 69 HCPCS: E2323
	Bodypoint 4" Goal Post Handle Part: PLSKNCP1058	\$69 HCPCS: E2323



JOYSTICK MOUNTING BRACKETS

Required. Select a mount to be used with a joystick selected in previous section.

Omit Joystick Mounting Bracket or See Positioning Positioning Components Page or Order Form

Fixed, Inline Joystick Bracket

Fixed, Inline, Left Side Mount Standard

Fixed, Inline, Right Side Mount Standard

|Swing-Away (Retractable) Bracket

Allows the joystick to retract to the side of the armrest while maintaining the same joystick orientation. "Inline bracket" is used with TRU-Balance 3 arms when the joystick is inline with armpad. "Inline bracket" will be offset 1" when used with tube style arms. Select "Offset Bracket" to have the joystick inline with armpad on tube style armrests.

Swing-away, Inline, Left Side Mount....... \$245 NE/NE+ Part: ACC142526 HCPCS: E1028

Q-Logic: ACC142524

Swing-away, Inline, Right Side Mount \$245 NE/NE+ Part: ACC142527 HCPCS: E1028 Q-Logic: ACC142525

Swing-away, 1" Offset, Left Side Mount \$245 NE/NE+ Part: ACC142747 HCPCS: E1028 Q-Logic: ACC142742

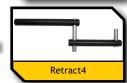
Swing-away, 1" Offset, Right Side Mount.... \$245 NE/NE+ Part: ACC142748 HCPCS: E1028

Q-Logic: ACC142743



Swing Away Joystick

Inline Mount (Right)







Retract4 Swing-Away Arm Kit

Full 180° of movement that translates into multi-position use, straight, right offset, left offset, or fold away. Joystick orientation varies as bracket is adjusted.

Retract4, Left Side Mount \$250 NE/NE+ Part: MEC138876 HCPCS: E1028

Retract4, Right Side Mount......\$250 NE/NE+ Part: MEC138876 HCPCS: E1028

Q-Logic: MEC138860

Multi-Axis

Allows height adjustment of joystick.

Multi-axis, Left Side Mount......\$100 NE/NE+ Part: ACC142528 HCPCS: E1028

Q-Logic: ACC131216

Q-Logic: MEC138860

Multi-axis, Right Side Mount\$100 HCPCS: E1028 NE/NE+ Part: ACC142528

Q-Logic: ACC131216

Stealth Swing Away/Flip Down Bracket

Allows the joystick to pivot to side of armrest, or flip-down if bracket is adjusted.

Stealth Swing-Away/Flip Down Bracket \$275 **Left Side Mount**

Stand Alone Part: ST-TWBM480CJ-Q HCPCS: E1028 Q-Logic Part: ST-TWBM480QL-Q HCPCS: E1028 Stealth Swing-Away/Flip Down Bracket \$275 Right Side Mount

Stand Alone Part: ST-TWBM480CJ-Q HCPCS: E1028 Q-Logic Part: ST-TWBM480QL-Q HCPCS: E1028

ELECTRONICS ACCESSORIES

cover.

USB Mobile Device Charger\$175

Can charge 1 device. A multiplier harness is required and must be added when a Static Seat or Power Tilt Only seating system is chosen. The selection of more than 3 modules requires an additional multiplier.

Multiplier Harness\$221.21

Q-Logic EX/NE Programmer \$545 Q-Logic PC Programming Disk with Cable ... \$750 **USB** Media

TRU-BALANCE® 3 SEATING

Required. Select one seating system. Be sure to complete the Seat Dimension, Seat to Floor, and back selections.

TRU-Balance® 3 Configuration

TRU-Balance® 3 Static Seat\$2,295 20° of limited recline adjustment (-5/ +15) via gas strut within back

Part: PTOINDV3443 HCPCS: E1002

50° Center of Gravity (CG) power tilt seating system.

TRU-Balance® 3 Power Recline\$7,595 Part: PTOINDV3444 HCPCS: E1004

175° of power recline.

TRU-Balance® 3 Power Tilt & Recline\$11,895 Part: PTOINDV3446 HCPCS: E1007

 50° CG power tilt with 175° of power recline. Full drive lockout at 20° .

10" Power Lift or Manual Recline

Optional. Select one option below.

TRU-Balance® 3 10" Lift with iLevel®\$2,495 Part: PTOINDV3773 HCPCS: E2300

10" of scissor lift with iLevel® System. 22"W x 22"D maximum seat size.

Attendant Manual Recline\$500 Part: PTOINDV3501 HCPCS: E1226

Not available with NE+ joystick with Tilt through toggle. Available with Static Seat or Power Tilt. Not available with Power Lift.

TRU-BALANCE	® 3 SEA	ATING CONTINUED				
Transit Kit						
	2.0 is standa	rd with Unoccupied Transit Loops. 60)" Sure-Lok La _l	Belt is required wi	th Occupied Transit Option.	
WC-19 Occupied Tra	ansit Option	\$200		e if your chair is WC-1 te: http://www.rercv	9 compliant (occupied), please refe vts.org.	
Seat Dimension	าร					
		width and depth package and enter wn may be available through special		dth in that package	range, available in 1" increments	
Seat Width						
12"-16" Width Pack	age	14"-16" Width Packa	ge			
Set Width at:						
Seat Depth						
12"-16" Depth Pack	age	14"-16" Depth Packa	ige			
Set Depth at:						
Seat to Floor H	eiaht					
		t compatible with the seat functions	previously sele	ected.		
16.5" Seat to Floor Not available with Pov Power Lift configuration	ver Tilt or	17.5" Seat to Floor	18.5" Seat	to Floor	19.5" Seat to Floor Not available with Static Sea or Power Recline Only.	
Back Selection						
Required. Match choice	in this sectio	n with the options in the back cushio	n configuration	n section.		
		Standard in the subsequent section.	Available with Static Back and Power Tilt (1 actuator). Only availa with 2-post, flip back or pediatric armrests. Not available with 12"-width or with attendant manual recline. Select a back cushion type			
	atic Back and	Pan/ Cushion(-\$125) Power Tilt (1 actuator) selections. height below.				
Back Cane						
Select with Back Cane O	•					
Angle Adjustable	•••••	Standard	1" Endo	•••••	\$35	
Flip Forward		\$25	2" Endo	•••••	\$35	
Back Cane Heigh Select with Back Cane O		ad above				
16"	ption selecte 17"	ed above. 20"	21"	24"	25"	
			41	24	۷5	
Back Cushion C	onfigura	ation				

Required except when back cane option selected. Select a configuration type and applicable dimensions. Other size backs may be available with Special Order and extended lead time. See the Sport and TRU-Comfort back availability chart for stock order back size ranges.

Complete following width package and size.	,-
TRU-Comfort 4-way Stretch, 20" Width or less	
Omit Back Pan/Cushion	зe
Aftermarket Back Interface \$20 Enter the preset back width below. Overall seat depth may need to adjusted to accommodate certain backs. May interfere with gel/w terfall armpads and arm through. Does not include brackets to mou aftermarket backs. A Special Order is required on back widths lethan 16".	be /a- int

<u>Bac</u>	<u>k Cu</u>	<u>ishi</u>	<u>on \</u>	<u>Wic</u>	<u>ith</u>

Available with +/-4" of seat width.

16"W-20"W Package 10"W-14"W Package

				347: 1:1			
	Width		1	Width			
	12"	14"	16"	12"	14"	16"	
14"	S TC	S	-	-	-	-	
15"	S TC	S	-	-		-	
16" ب	S	S TC	S TC	S	S	S TC	
Height 18"	S	S TC	S TC	S	S	S TC	
₽ 18"	-	-	S TC	-	-	S TC	
<u> </u>		-	S TC	-	-	S TC	
를 <u>19"</u>	-	-	S TC	-	-	S TC	
₩ <u>21"</u>	-	-	S TC	-	-	S TC	
0 22"	-	-	S TC	-	-	S TC	
23"	-	-	S TC	-	-	S TC	
24"	-	-	S TC	1	-	S	
S Sport Back S TC Sport or TRU-Comfort Back							
Sport and T	RU-Co	omfor	t Bacl	k Ava	ilab	ility C	hart

Tilt or Static Recline

Set Width at:

		CONTINUED			
bottom of back cushion	Гilt available height rang ո. Power Recline availal	ge: 14"-24". <i>Odd heights i</i> ble height range: 16"-24". for larger sizes. See the S	Odd heights include (6" gap and even heights	include 7" gap. Please
Set Overall Heigh	t at:				
Aftermarket Bac		set Width			
Set Interface Wid					
TRU-Balance®					
Required. The back shr	oud is a feature of the	TRU-Balance® 3 seating s Reference colors shown		in matching shroud colo	rs. The back shroud is
Back in Black	Electric Blue	Pretty in Pink	Lime Light	Silver Bullet	Orange Crush
Red Corvette	White Satin	Deep Purple	Grey Street	Midnight Blue	Yellow Blaze
Additional TRU	J-Balance® 3 Ba	ack Options			
Available with TRU-C 16"-17"H with limited recline back 19"-20"H	ral Positioning Wedge Comfort backs. Not availa d adjustability on 18" H. H with limited adjustabili Dany Back order form	able on power tilt backs Not available on power	Standard on recline	75"	
ARMRESTS					
Required. Select the de and armpad type.	sired type of armrest b	elow. Please read notes t	o ensure seating com	oatibility. Be sure to also	select an armrest size
TRU-Balance®					
	TRU-Balance [®] 3 armres Not available with Back	t and set height and optio Cane Option.	onal downpost if desire	d. Different Left (L) and R	ight (R) armrest heigh
TRU-Balance® 3	3 Flip-Back, 8"-12"H	Standard	TRU-Balance®	3 RIGHT Flip-Back, 12'	"-16"H Standard
Set LEFT heigh	t at: Set	t RIGHT height at:_			
		t Adjustable Arn			
•	:s	rements. Not available wi \$75 ea. HCPCS: E0973	tn tuli length armpads	•	
Set LEFT heigh	t at: Set	t RIGHT height at:_			
ARMREST SIZ					
		st size. This also affects th		elow.	
14" Full Length	1	10" Desk Lengt	n		
ARMPADS					. 5.
	t an armpad selection o may cause interference	or select a left and right and with the seat back.	rmpad length and a typ	be of left and right armpa	a. Please note that wa

Foam Armpads

L R

No Armpad Selection and/or No Charge

Straight, ArmpadStandard

Select a left and right standard type armpad (mix or match) OR choose the gel armpads that follow.

See Positioning Components Page or Order Form

Waterfall, Armpad...... No Charge

ARMPADS CONTINUED

For use with TB3 standard armrests.

Falcon Gel Armpads

Sold only in pairs. Select an armpad set below. Armpads are 3" wide. The mounting plate allows the armpad to be offset from the armrest tube.

Falcon Gel Left and Right Armpad:	
Full Length	\$92.50 ea
Desk Length	

Falcon Gel Left and Right Armpad with Mounting Plate: Desk Length \$126.20 ea

For use with 2-Post, Heavy Duty Removable, or Pediatric Armrests.

JOYSTICK BRACKET RECEIVER

Required.

Standard Fixed Receiver	Standard
Stealth Height Adjustable Receiver	\$200
Tube Arm Part: ST-ARM250C-Q	HCPCS: K0108
Track Arm Part: ST-ARM250T-Q	HCPCS: K0108





HEADRESTS

Optional. Select a headrest pad and bracket.

Headrest Pads

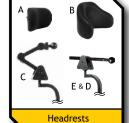
Part: POS148484 HCPCS: E0955 Stealth 10" Comfort Plus (CP250) (A)\$142 HCPCS: E0955 Part: SETHEAD1057 Pediatric Comfort Plus (6"Wx4.5"H)\$142 (CPN350) Part: SETHEAD1069 HCPCS: E0955

Stealth 8" Comfort Plus (CP450)\$142

Stealth Small Contoured (9.75"Wx3"H)...... \$60 (STL-OTSM250)

Part: SETHEAD1052 HCPCS: E0955





Headrest Bracket

Stealth's Worlds Best Removable......\$210 Headrest Bracket (TWB485-1) (C)

Part: FRMASMB15999 HCPCS: E1028

Stealth Multi-axis Removable Headrest......\$150 Bracket (HMO475P) (D)

Part: HDWASMB1084 HCPCS: E1028 Pediatric Offset (HMO475P-17) (E)\$150 Part: HDWASMB1166 HCPCS: E1028

LAP BELTS

Required. Select a lap belt below.

Padded (9.5"), 2" Belt (IFPB5314)

Standard Lap Belts

38" Lap Belt 50" Lap Belt 60" Lap Belt

Optional Lap Belts

i-Fit 60" Single Pull, Push Button, Medium\$86 (7.5") Padded, 1.5" Belt (IFPB5213) i-Fit 60" Single Pull, Push Button, Large\$86

i-Fit 60" Single Pull, Push Button, Extra Large\$86 Padded (11.5"), 2" Belt (IFPB5315)

Required with ICO 7176-19 Compliant Transit Option.

MANUFACTURER INSTALLED ACCESSORIES

Trilogy Vent Tray \$400 Part: ACC136791 HCPCS: E1029 Compact Vent Tray \$1,395 Part: ACC133889 HCPCS: E1029 Push Handles (pair)\$175 Not available with oxygen holder, back cane option, or

vent tray. Required with attendant manual recline.

Accessory Bar\$100

Standard with the SCIM module, Trilogy vent tray, and oxygen holder. May be added to mount additional accessory to back of unit. Not available with back cane option.





POWER LEGREST CONTROL

Optional. Specific power legrest options are selected later in this form. Select the control type here, if power legrests are desired, to assist the selection of the power positioning electronics.

Independent Legrests (Requires 2 actuator controls)

Articulating Foot Platform (Requires 1 actuator control)

Combined Legrests (Requires 1 actuator control)

POWER POSITIONING ELECTRONICS

tequired, except with Static Seat and no power options. Select the desired control type for the seating system. Please note the available actuator controls. The 4-way toggle and 4 function push button are mounted on the same side as the joystick.

Single Actuator Control, Through Toggle No Charge Only available with Power Tilt only. Manual recline is not available with NE Tilt through toggle. Fender lights are not available with tilt through toggle. Select toggle side.

Left Side Toggle

Right Side Toggle

Through NE+ 6-Key Joystick with either: Single Actuator Control.....\$1,895 Quote will select this price/code with 1 actuator. HCPCS: E2310

Two Actuator Control.....\$2,895 Quote will select this price/code with 2 actuators. HCPCS: E2311

Single Actuator Through Q-Logic 2 Controller \$1,895 and Interface (AM1) HCPCS: E2310

Multiple Actuator Through Q-Logic 2 Controller......\$2,895 and Interface (AAM) HCPCS: E2311 Multiple Actuator Through 4-Way Toggle,\$2,895 Q-Logic 2 Controller, and Interface (AAM) HCPCS: E2311 Bracket mounts to outside of the armpad.

Multiple Actuators Through 4-Way Button Toggle,\$2,895 Q-Logic 2 Controller, and Interface (AAM) HCPCS: E2311 Bracket mounts to outside of the armpad.

Through 4 Function Push Button and Q-Logic 2 Controller and Interface with either:

Single Actuator Control (AAM)\$2,895 Quote will select this price/code with 1 actuator. HCPCS: E2310

Multiple Actuator Control (AAM)\$2,895 Quote will select this with multiple actuators. HCPCS: E2311 Only available with TB3 armrests.

Attendant Control

Optional. Attendant control will be at no charge when ordered with Tilt and Recline, alternative drive controls, and a Q-Logic Display or SCIM module. Mounting bracket is included.

Attendant Control\$500 Part: ELE125264 HCPCS: E2331

Seat Mounted, LED Light Package

Optional. Available only with NE+ 8 Key Joystick or Q-Logic 2 Ex Joystick for LED Lights.

Seat Mounted, LED Light Package......\$995

Seat Mounted LED

LEGRESTS

Optional. All efforts will be made to accommodate legrest length selection, but minor changes may need to be made to meet shipping guidelines. Some adjustments may be needed upon receipt of the unit. Reference the section's compatibility matrix for legrest interference.

Center Mount Foot Platforms

If power articulating foot platform is selected, be sure power legrest control has been selected in previous section.

Power Articulating Foot Platform \$2,995 Please verify the appropriate billing code to be used for this item with all third-party payors.

Manually Adjustable Center Mount \$250 Foot Platform

Center Mount Lower Extension

8"-12" Extension

10"-16" Extension

13"-19" Extension

Set Length at:

Center Mount Footplates

N/A with Power Articulation.

5"x6" Footplates

5"x8" Footplates

5"x11" Footplates

Center Mount Foot Platform Compatibility Matrix	TRU-Balance [®] 3 Power Recline		TRU-Balance [®] 3 Power Tilt		TRU-Balance® 3 Power Lift		✓ No i			
	Low	Medium	High	Low	Medium	High	Low	Medium	High	May
10"-16" Length Extension	!	!	\	\		\	1	\	\	exte
13"-19" Length Extension	!	!	!	!	!	!	!	!	!	redi

interference issues at this seat-to-floor height.

y have less than 1.75" clearance when fully ended and may interfere with the ground or luce obstacle climbing ability.

Power Articulating Foot Platform

LEGRESTS CONTINUED	
Center Mount Calf Support	
Calf pads are standard with a power articulating foot platform. Select calf 1/2" of soft visco foam.	pads covers for additional charge. Calf pad and panel covers include
Small Calf Pad (pair) 6"Wx6"H\$150	Small Calf Panel 18"Wx8"H \$150
Large Calf Pad (pair) 8" taper to 6"Wx8"H \$150	Large Calf Panel 24"Wx8"H
Modular Footplate Extension Components Optional. Assembly required. May require seating configuration adjustment	ents to avoid front caster interference.
Width Extension, 8"D and 11"D Footplates\$50	4" Outside Edge\$50
2" Bell-Shaped Length Extension\$50	Only available with 6"D footplates and 8"D footplate extension.
Not compatible with width extensions. Can be used with 6" outside edge with 11" footplates.	6" Outside Edge
Additional Accessories	
Reversed Dartex Calf Pad or Panel Cover (pair) \$120	Footplate Connector
Wheel Bumpers (pair)\$25	
90° Pediatric Swing Away Legrests	
Left (L) and right (R) configurations are selected by checking the appropriate to the configuration of the configurations.	riate boxes.
Configuration Verification	on the will not match. One I amount (I oft on Biglit on Handard)
	rests will not match One Legrest (Left or Right as Marked)
Pediatric, Swing Away Legrest	
90° Pediatric, Swing-Away Legrest\$81 ea.	
Lower Extension	
7"-10" Length L R	
Set Length at:	
Angle Adjustable Footplate with Heel Loops ¹The 6"x11" footplates may cause interference with seat widths less than less than 20".	n 18". ² The 8"x11" footplates may cause interference with seat widths
4"Wx6"D	5"Wx6"D
Accessories	
Wheel Bumpers (pair)\$25	
Elevating Legrests	
Select a configuration, a legrest upper, a legrest extension, and type of for the appropriate boxes.	ootplate. Left (L) and right (R) configurations are selected by checking
Configuration Verification	
	rests will not match One Legrest (Left or Right as Marked)
Elevating Legrest	
Elevating Legrest Assembly	
Lower Extension	
11"-14" Length L R For reinforced only L R For angle adjustable only	L R For reinforced only 14.5"-18" Length L R For angle adjustable only
Set Length at:	
Reinforced Cast Footplate(s)	
7.25"Wx6"D Reinforced FootplateStandard	8.5"Wx6"D Reinforced Footplate

LEGRESIS CONTINU	JED				
Angle Adjustable Foot	plate(s)				
Angle Adjustable with H		\$75 ea. HCPCS: K0040			
Angle Adjustable Size					
The 6"x11" footplates may caus less than 20".	e interference with se	eat widths less tha	ın 18". ² The 8"x11" footplates	s may cause inter	ference with seat widths
4"Wx6"D	"Wx6"D L R	5"Wx8"D	6"Wx8"D1 L I	6"Wx11"D¹ R	8"Wx11"D ²
Accessories					
Heel Loops (pair)		\$38 HCPCS: E0951	Wheel Bumpers (pair) Gel Padded Adductor Part: INDPART2242		\$25 \$125 HCPCS: K0108
CUSHION QUICK P	PICK				
Optional. General size selections Check the non-matching box an cushion not shown here.					
Match seat selection width	and depth		Non-matching cushion	size, <u>see cushic</u>	on order form
Simplicity Cushion (General Use)				
16"Wx16"D to 20"Wx20"D)	\$98 HCPCS: E2601	22"Wx16"D to 24"Wx	24"D	\$98 HCPCS: E2602
Solution® Cushion (S	Skin Protection a	ınd Positionin	g)		
10"Wx10"D to 20"Wx24"[)	\$380 HCPCS: E2607	22"Wx16"D to 24"Wx	24"D	\$430 HCPCS: E2608
Solution® 1 Cushion	(Skin Protection	n)			
14"Wx14"D to 20"Wx24"D)	\$380 HCPCS: E2603	22"Wx16"D to 24"Wx	24"D	
Spectrum® Gel Cush	ion (Positioning	g)			
12"Wx10"D to 20"Wx24"E)	\$480 HCPCS: E2605	22"Wx16"D to 24"Wx	24"D	\$530 HCPCS: E2606
Spectrum® Foam Cu	shion (Skin Pro	otection and P	Positioning)		
10"Wx10"D to 20"Wx24"[)	\$480 HCPCS: E2607	22"Wx16"D to 24"Wx	24"D	\$530 HCPCS: E2608
TRU-Comfort™ 2 4-\	Way Stretch C	Cushion (Ski	n Protection)		
16"Wx14"D to 20"Wx24"D		\$380 HCPCS: E2603	22"Wx16"D to 22"Wx	24"D	\$480 HCPCS: E2604
TRU-Comfort™ Spor					
Available as an additional cover	option for both TRU-			below.	
16"Wx16"D		\$100	20"W×20"D		\$100

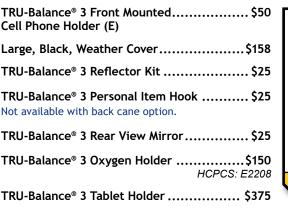
PROVIDER INSTALLED ACCESSORIES

Optional. Multiple accessories can be mounted along the various tracks but some interference may occur.

TRU-Balance® 3 Front Mounted Cell Phone Holder (E)
Large, Black, Weather Cover
TRU-Balance® 3 Reflector Kit
TRU-Balance® 3 Personal Item Ho Not available with back cane option.
TRU-Balance® 3 Rear View Mirror
TRU-Balance® 3 Oxygen Holder .

HCPCS: E0705

HCPCS: E0705





BATTERIES

Bolt-On (Pair)

Quick Release (Pair) (D)

Required. Select a type of battery below, or to omit the batteries. These batteries are Group NF-22, maintenance free. The powerchair requires 2 batteries.

TRU-Balance® 3 Clothing Guard (Pair)......\$175

NF-22, 50 Amp AGM, UPG Battery	\$295 ea.	NF-22, 50 Amp AGM, MK Battery	\$295 ea.			
Part: BATLIQ1018	HCPCS: E2361	Part: BAT121346	HCPCS: E2361			
NF-22, 50 Amp Gel Cell, UPG Battery	\$295 ea.	NF-22, 50 Amp Gel Cell, MK Battery	\$295 ea.			
Part: BATGEL1003	HCPCS: E2361	Part: BATGEL1008	HCPCS: E2361			
No batteries. Provider will assume responsibility of batteries.						

Battery Installation

Please choose if batteries will be installed, if selected above.

TRU-Balance® 3 Transfer Bar,\$175

Do NOT install batteries...... No Charge Install Batteries No charge

MANUFACTURER INSTALLED POSITIONING COMPONENTS

Optional. More options are available on the Positioning Components Order Form.

Stealth Thoracic Laterals

Swing-away laterals may interfere with TB3 and 2-post, flip up armrests. These laterals are not available with the back cane option.

Swing-away, Rail Mounts, pair (TWBSTL).....\$450 Part: INDPART2896 HCPCS: E1028



Pads

Curved Pads, 3"x5", pair (TWBL-3X5)......\$200 Part: INDPART2663 HCPCS: E0956 Curved Pads, 4"x6", pair (TWBL-4X6)......\$200 Part: INDPART2664 HCPCS: E0956

Installation

Install Laterals Do Not Install

Stealth Pelvic/Thigh Guides

Pelvic/thigh guides may interfere with the joystick receiver block and down posts. Please provide quantity next to check box.

Bracket

Flip Down Bracket (TWBTLADD-HW) —— Part: INDPART2804	\$225 ea. HCPCS: E1028	Removable Bracket (LP430)	\$250 ea. HCPCS: E1028
Flip Down with LEFT Full Surface Contact Feature (TWBADD-L & LPHW407)	\$225 ea.	Removable Bracket with 1" Offset —— (LP430 & LHW-121)	\$325 ea.
Part: POS140428	HCPCS: E1028	Part: INDPART2854	HCPCS: E1028
Flip Down with RIGHT Full Surface Contact . Feature (TWBADD-R & LPHW407)	\$225 ea.		

Ad

Part: POS140429	HCPCS: E1028			
dapter				
2" Height Adapter Plate (LHW-122)	\$25	2 1/4" Adapter Plate (LHW-129)	\$50	
Part: INDPART2821	HCPCS: K0108	Part: POS140430	HCPCS: K0108	
Height adapter is needed with TRU-Comfort seat cushions. Not available with the flip down bracket.		Only available with the flip down full surface bracket.		

MANUFACTURER INSTALLED POSITIONING COMPONENTS CONTINUED Pelvic/Thigh Guide Pad Short Pad, 4"x4" (TWBADD-4X4)\$50 ea. Long Pad, 4"x12" (TWBADD-4X12)\$50 ea. HCPCS: E0956 – Part: INDPART2801 - Part: INDPART2803 HCPCS: F0956 Medium Pad, 4"x8" (TWBADD-4X8)\$50 ea. — Part: INDPART2802 HCPCS: F0956 Installation Install on Left Install on Right Do Not Install NON-INSTALLED POSITIONING COMPONENTS Optional. More options are available on the Positioning Components Order Form. Stealth Foot Boxes Stealth Small Foot Boxes, 5"Wx8"Dx7"H......\$475 Stealth Large Foot Boxes, 7"Wx12"Dx11"H......\$475 (SPLE107) (pair) (SPLE109) (pair) Part: INDPART2786 Part: INDPART2788 HCPCS: K0108 HCPCS: K0108 Stealth Medium Foot Boxes, 6"Wx10"Dx9"H\$475 (SPLE108) (pair) Part: INDPART2787 HCPCS: K0108 Stealth Padded Shoe Holder Stealth Small Padded Shoe Holder 3,75"Wx6.25"D...... \$266 Stealth X-Large Padded Shoe Holder, 5"Wx10.75"D...... \$266 (SPLE111) (pair) (SPLE114) (pair) Part: INDPART2783 Part: INDPART2785 HCPCS: K0108 HCPCS: K0108 Stealth Medium Padded Shoe Holder, 4"Wx8.25"D...... \$266 (SPLE112) (pair) Part: INDPART2784 HCPCS: K0108 Stealth Elbow Support Left, Swing-Away, Elbow Support Bracket....... \$175 ea. Right, Swing-Away, Elbow Support Bracket...... \$175 ea. -Tube Style Arms (ARMS-ES-L) Tube Style Arms (ARMS-ES-R) Part: POS124064 HCPCS: E1028 Part: POS124066 HCPCS: E1028 Left, Fixed Elbow Support Bracket \$175 ea. Right, Fixed Elbow Support Bracket \$175 ea. -TRU-Balance 3 Arms (ARMS-ESFTB3-L) TRU-Balance 3 Arms (ARMS-ESFTB3-R) Part: POS133465 Part: POS133466 Pad 4"Wx4"H Elbow Pad (ARMS-ES-4X4)\$50 ea. - Part: POS124067 - Part: POS124065 HCPCS: K0108 HCPCS: K0108 Stealth i-Fit Dynamic Chest Straps Upper Classic, Medium (IFPS1103) \$142 Upper Contour, Large (IFPS2104) \$142 Part: ST-IFPS1103-Q HCPCS: E0960 Part: ST-IFPS2104-Q HCPCS: E0960 Upper Classic, Large (IFPS1104) \$142 Chest Strap, Medium, Belt Anchor (IFCS4113)......\$90

HCPCS: E0960

HCPCS: E0960

Part: ST-IFPS1104-Q

Part: ST-IFPS2103-Q

Upper Contour, Medium (IFPS2103) \$142

Chest Strap, Large, Belt Anchor (IFCS4114).....\$90

Stealth Swing Away Headrest Mounts

These Swing-Away headrest mounts are only available with the Stealth Comfort Series Headrests.

Facial Lateral, 4.5"x2" Pad, Right Side,\$325 for comfort Series (CPS9-R-HW & 900-Q)

Part: INDPART2647

Facial Lateral, 4.5"x2" Pad, Left Side\$325 for comfort Series (CPS9-L-HW & 900-Q)

Facial Lateral, 4.5"x2" Pads, Left and Right Side \$425 for comfort Series (CPS9-B-HW & 900-Q) Part: INDPART2649

HCPCS: E1028

HCPCS: E1028 Part: INDPART2648

Other Accessories

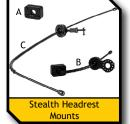
Egg Switch Mount (ESM) (A) \$50 ea. - Part: INDPART2815

Figure 8 Bracket with 13" Rod and...... \$250 Egg Switch Mount (B)

Part: ST-F8678-13-Q HCPCS: K0108 Facial Pad, 6"x2" (920-Q)\$50 HCPCS: K0108 Part: ST-920-Q

Swing-Away Joystick Mount, 18" Rod (C) \$250 HCPCS: K0108 Part: ST-SUS18-Q

Allows mounting of facial pads and attaches to the head-



SPECIALTY CONTROLS

Optional. Select a type of specialty controls below or to refer to the specialty controls order form.

Enhanced Display

Select a color option below. Includes enhanced display, flexible gooseneck and mounting bracket. Features: 3.5" LCD display; up to 5 profiles to control drive, seat, and auxiliary functions; Bluetooth connectivity for mobile devices and mouse emulation; integrated single switch scanner; IR controls.



Required with Q-Logic 2 Enhanced Display selection above. Reference colors shown on page 2.

Black, Soft Touch Standard

Non-matching Joystick Shroud\$50

Select color below

Red Corvette White Satin **Electric Blue** Pretty in Pink

Deep Purple Back in Black

Match Joystick Shroud to Base Color......... \$50

Part: See color below.

Lime Light

Silver Bullet

Grey Street Orange Crush

Head Array

Pediatric i-Drive Tri Array Series,\$4,175 3-Switch with Egg Switch for Mode (IDH250-1)

HCPCS: F2330 Part: CTL135956

Features 3 embedded proximity sensors for drive control and an egg switch for mode change.



Enhanced Display

Midnight Blue

Yellow Blaze

Other

See Specialty Controls Order Fo	orm	Yello
Multiplier Harness	\$221.21	SCIM
Red Egg Switch (ESRED)	\$77	Allow able
Blue Egg Switch (ESBLU)	\$77	the T trol d
Black Egg Switch (ESBLK)	\$77	puff a
Green Egg Switch (ESGRN)	\$77	·

ow Egg Switch (ESYEL)\$77

M Module Kit \$575 ws use of joystick display for specialty devices. Availwith Q-Logic 2 EX Joystick selection above. Includes TRU-Balance® 3 accessory bar. Up to 5 profiles to condrive, seat, and auxiliary functions, excluding sip-nand single switch functions. A switch is required to rate the input device attached to the SCIM module.



Quantum® Rehab

401 York Ave., Duryea, PA 18642

Phone: 866-800-2002 | Fax: 866-707-3422 | Email: quantumorders@pridemobility.com

©2016 Quantum Rehab - A Pride Mobility Products Corporation company. All rights reserved.